

#### Investment Environment in Laos

#### LAND OF AMPLE OPPORTUNITIES AND SUCCESS

MS SENGDEAUN SAYASONE, DIRECTOR, INVESTMENT PROMOTION DIVISION, MPI

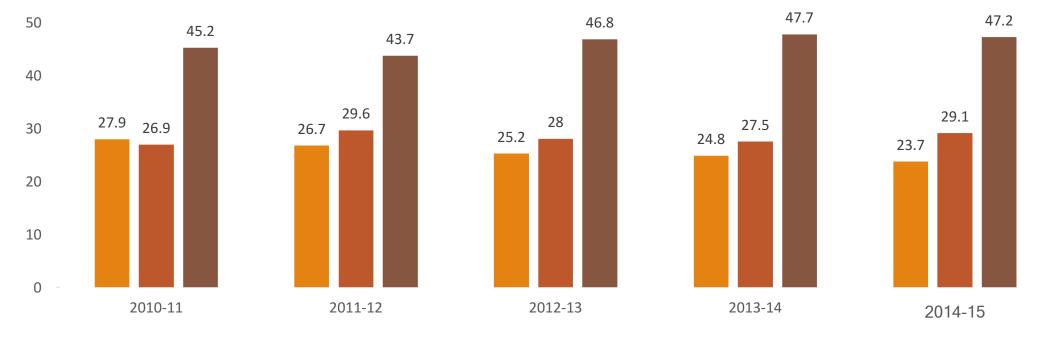
## outline

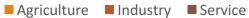
- 1. Economy and Investment Overview
- 2. Investment Opportunities
- 3. Initiative on the Public Private Partnership (PPP)
- 4. Challenges
- 5. Our support

#### **Economy and Investment Overview**

#### **Economy Structure**

60 \_



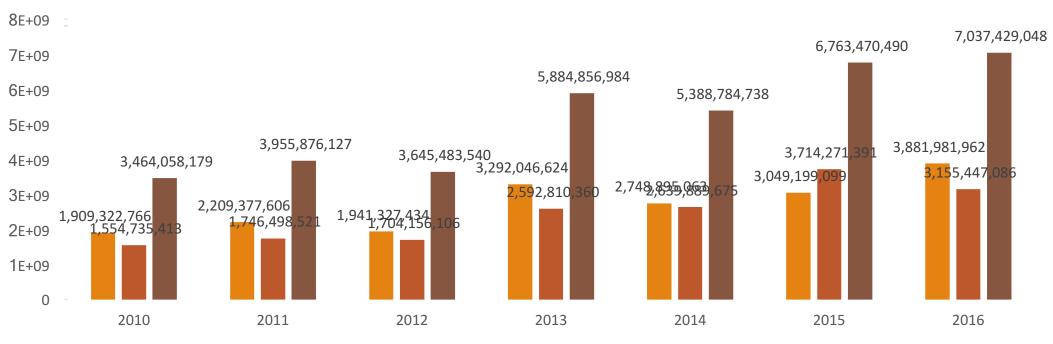


Labor Structure				
	2010-11	2014-15		
Agriculture	71,3%	65,2%		
Industry	8,3%	11,4%		
Service	20,4%	23,4%		

GDP Growth						
Target 2011-15	2010-11	2011-12	2012-13	2013-14	2014-15	Average
>8%	8,1	8,3	8,0	7,8	7,5	7,9
		GI	OP per capita			
Fiscal Year	GDI (Billion		Target SD\$/Person)	Implementation (USD\$/Person	% C 01	npare to plan
2010-11	62.45	8	1.155	1.217		5,37
2011-12	70.34	-3	1.332	1.349		1,28
2012-13	80.19	9	1.520	1.534		0,92
2013-14	90.82	23	1.674	1.671		-0,01
2014-15	102.32	20	1.860	1.970		5,91

	2010-11	2011-12	2012-13	2013-14	2014-15	Average
Inflation	7.42%	5.12%	5.64%	5.16%	1.68%	5%

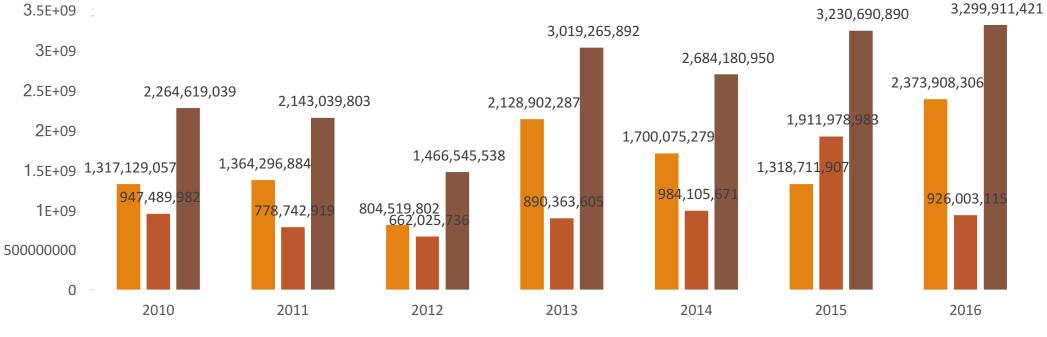
	2010-11	2011-12	2012-13	2013-14	2014-15	Average
Exchange	8,036.34	8,010.73	7,867.92	8,033.20	8,123.15	8,014.27
rate	4.16%	0.32%	1.82%	-2.06%	-1.11%	0.63%
(LAK/USD\$)	(Appreciated)	(Appreciated)	(Appreciated)	(Depreciated)	(Depreciated)	(Appreciated)



Import-Export

■ Import ■ Export ■ Trade Volume

Laos- Thailand, Import - Export



■ Import ■ Export ■ Trade Volume

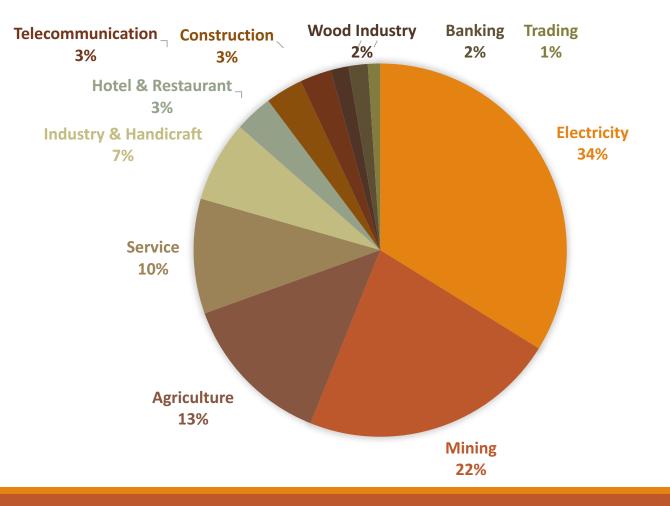
#### **Economy and Investment Overview**

Video Here

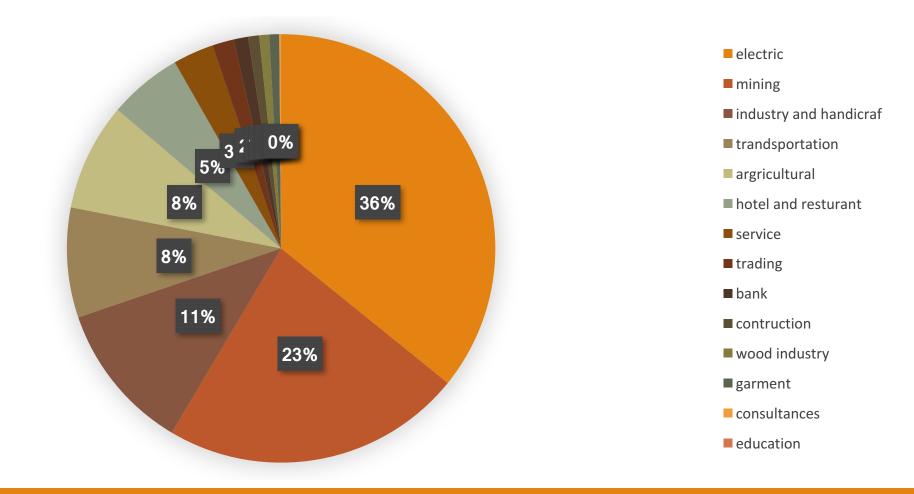
## Top 10 FDI countries 1988-2017(June)

Ranking	Country	Projects	Value (\$USD Million)
1 *:	China	840	6.608
2	Thailand	753	4.497
3 \star	Vietnam	418	3.483
4	Malaysia	99	794
5	Korea, South	291	751
6 🐕	Hong Kong	52	542
7	France	224	490
8	Japan	102	438
9	Netherland	16	434
10	Norway	6	346

### FDI by Sectors 1988-2017(June)



### Thai: FDI by Sector 1988-2017 (June)



# **Investment Opportunities**

## **Ease of Doing Business Report 2016**



This page summarizes *Doing Business 2016* data for Lao PDR. The first section presents the Ease of Doing Business rank (out of 189 economies) and the distance to frontier (DTF)\*\* measure, overall and by topic. The second section summarizes the key indicators for each topic benchmarked against regional averages.

#### ECONOMY OVERVIEW

PRINT PRINT

REGION	East Asia & Pacific	DOING BUSINESS 2016 RANK	DOING BUSINESS 2015 RANK ①	CHANGE IN RANK
INCOME CATEGORY	Lower middle income	134	139	
POPULATION	6,894,098	134	139	
GNI PER CAPITA (US\$)	1,600	DOING BUSINESS 2016	DOING BUSINESS 2015	CHANGE IN DTF (%
CITY COVERED	Vientiane	DTF (% POINTS) ①	DTF (% POINTS) ①	POINTS) (1)
		53.77	51.22	<b>†</b> 2.55

#### **Investment Promotion Law**



1988

1999

Revised 2016

### Investment Promotion Law (Revised 2016)

Decree of Investment Promotion and Suppervision Committee and One Stop Service.

>National List of Conditional Investment in Lao PDR.

Decree of Public Private Partnership (PPP) (Draft).

>Instruction on Representative office.

>Instruction of Investment incentive.

## **Investment Incentives**

- 1. Incentives by Business Sector
- 2. Incentives By Zones
- 3. Tax, duty, land use-related incentives and other incentives

## **Investment Incentives**

#### Incentives by Business Sector

- 1. High and modern technology Business;
- 2. Clean Agriculture;
- 3. Agro and Forestry Processing industry;
- 4. Tourism development industry;
- 5. Education;
- 6. Healthcare;
- 7. Infrastructure;
- 8. Banking, Micro-Finance;
- 9. Modern commercial, Trading centers;

## Investment Incentives Incentives by Zones

Zone 1: poor zone, remote zone with socio-economic infrastructure unfavorable to investment;
Zone 2: zone with socio-economic infrastructure favorable to investment;
Zone 3: Special Economic Zones;

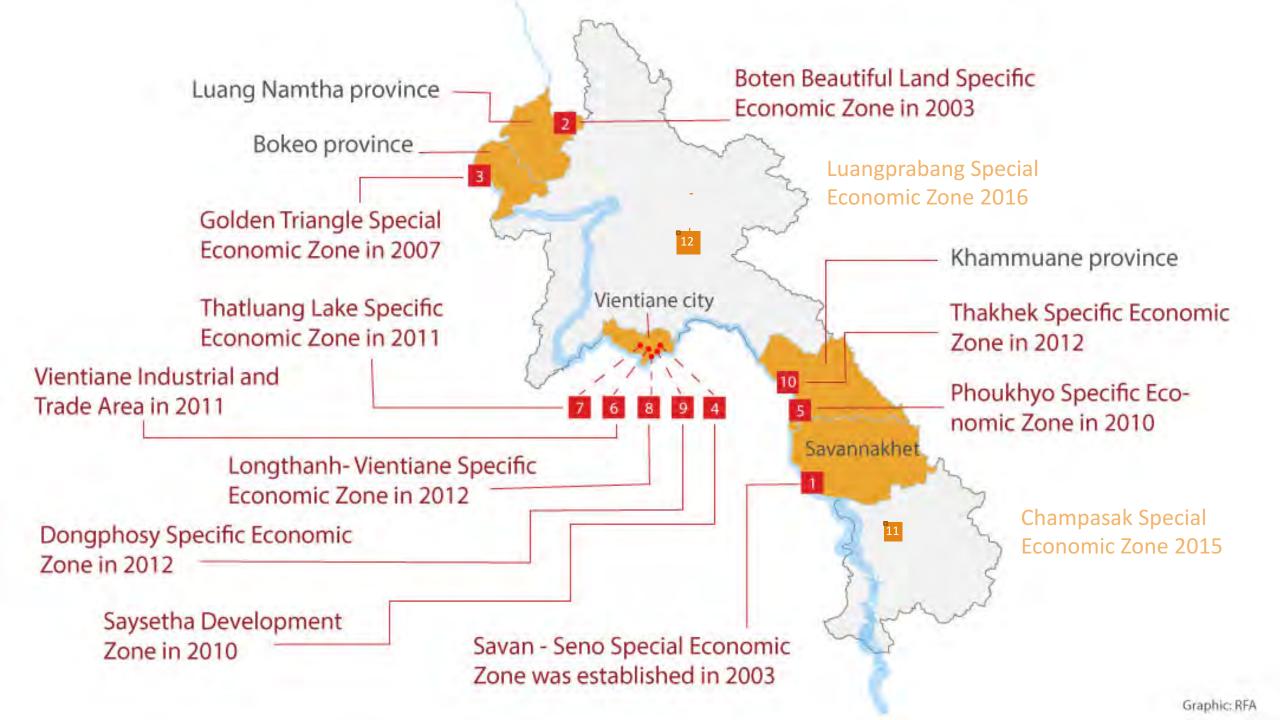
## **Investment Incentives**

#### Other Incentives-Tax Holiday

Zone	Tax Holiday	Additional Tax Holiday
Zone 1	10 years	years (Clean agriculture, Agro and Forestry Processing Business, Education, and Healthcare)
Zone 2	04 years	3 years (Clean agriculture, Agro and Forestry Processing Business, Education, and Healthcare)
Zone 3	Specified in SEZ Decree	_

#### Comparison of Tax Policies & Customs Duty Policies between Inside SEZ & Outside SEZ

<b>Incentives</b> (Savanh Park based on PM's Decree177)	Inside SEZ	Outside SEZ
Profit Tax Holiday period	2 – 10 years (Starting from profit making year)	Depend on Zone 1 and Zone 2 of the Investment Promotion Law 2016
Rate of Profit Tax after Tax Holiday period	8% or 10%	Max 24%
Personal Income Tax (Expatriate & Foreign citizen & Lao citizen)	5%	0%- 24% (Progressive Rate)
Rate of Dividend Tax after Tax Holiday	5%	10%
Value add Tax (VAT)	0%	10%
Regular Import Customs Duty Rates	0%	3% - 40%



## SEZs Economic Figures

Investment Approval: US\$5 billion

>Actual Investment: US\$1.27 billion

**Number companies**: 249 companies (180 of those are 100% FDI and 21 are JV)

**Economic Sectors**: Service (49.37%); Trading (34.6%) and Industry (16.03%)

**Job creation**: 15,289 people

**Export**: US\$42.8 million

## Agriculture Sector

Strategy for Agriculture 2025 and Vision 2030 (approved March 2015)

National Organic Agriculture Strategy of Lao PDR (Public Hearing in the central part, 10 September 2015)



## Service Sector

#### **Tourism Sector**

≻Eco-Tourism

➢Cultural Tourism

≻Agro-Tourism

Tourism Business is now opened to FDI with **Foreign Equity of up to 70%** 

Several **natural tourist sites** are welcoming FDI



## **World Number 1 for Tourism**

Top of "Places to Go" list in 2008 by New York times;

"The best city in the world to visit" by the Wanderlust, a leading British travel magazine;

"Top City" Award in 2006-2012 (except in 2009 being in top 10);

"World Best Tourist Destination" in 2013 by the European Council on Tourism and Trade.

**"Wanderlust Travel Awards" in 2015** Laos is top 10 and LBP is No.1

#### **The New York Times**





# **Initiative on the Public Private Partnership (PPP)**

#### Initiative on the Public Private Partnership (PPP)

>Drafting the PPP Decree

 $\geq$  2 pilots areas: Health and Education

# Challenges

## Challenges

Permission and Approvals
Tax Issue
Labor Issue

## Key Mechanisms

>Review the existing regulations and policies

Dialogues between Pubic and Private Sector the at the central and provincial levels

# **Our Support**

## One Stop Service (OSS)

 $\triangleright$  serve as the center of services for investors investing in general and concession businesses and development of special economic zones in a simplified, quick, transparent and timely manner.

>Actively coordinate with relevant sector authorities in compliance with regulations of relevant sector authorities;

Centralize data collection, monitor the implementation and evaluate the outcomes of investment situation and private investment projects.

## For further details, kindly contact:

#### www.investlaos.gov.la

Tel: +85621222691 Fax:+85621215491



## **THANK YOU**